









Complies with ErP Directive 2009/125/CE and EU Regulation 1253/2014

Classification: Residential Ventilation Unit

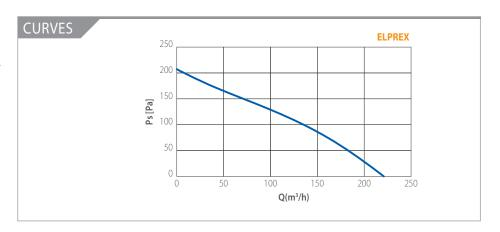
- Powerful centrifugal duct fan Ø100 mm with decentralised outlet.
- Innovative design with flat front cover and lateral intake. Suitable for surface or built-in installation (wall/ceiling mounted).
- Casing for built-in installation on request
- Provided with removable filter in PP washable in dishwasher and with back-draught shutters.



PERFORMANCE

MODEL	DUCTØ	m³/h	l/s	Pa	w	dB (A)*					
Standard - Pull Cord - Timer - MHY											
ELPREX 100	100	221	61	208	29	41					
CMT Comfortimer - 2 V - MHT 2V											
ELPREX 100	100	221	61	208	29	41					

^{*} Lp(A) measured at 3m in open field 230V-50Hz.



VERSIONS



BASE - On/off through light or remote control switch



PULL CORD - On/off through pull cord switch



TIMER - Integral electronic timer adjustable from 3 to 25 minutes



CMT - COMFORTIMER - Overrun timer at low speed



 \mathbf{MHT} - Humidity control, adjustable from 40 to 80% of R.H. and Timer adjustable from 3 to 25 mm



 ${\bf 2\,V}$ - 24 hours running at the lowest speed



Decentral outlet



Built-in kit



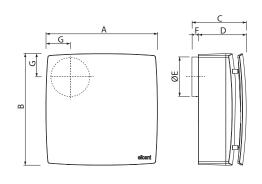
Lateral intake



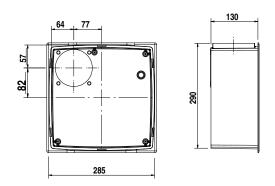


Centrifugal duct fans with decentral flow discharge **Duct installation - Linea Design**

DIMENSIONS (mm)



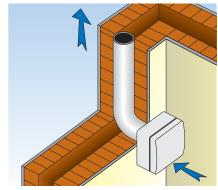
TYPE	Α	В	C	D	ØE	F	G	Kg
ELPREX	280	280	135	120	99	16	58	2,8



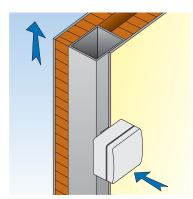
Casing for built-in installation (to be ordered separately)

INSTALLATION

SURFACE

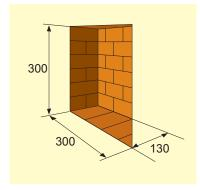


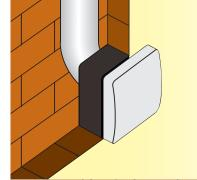




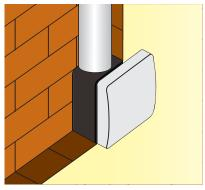
MULTIPLE DUCT

BUILT-IN





REAR OUTLET



VERTICAL OUTLET